Local Power, National Activity?

Local Government and Political Participation in non-Federal Systems

John Cuffe
Department of Political Science
University of California, Irvine
jcuffe@uci.edu

1 Introduction

How do variations in the power and importance of local or regional government influence the political participation of citizens? Local, participatory democracy has been known to influence how citizens engage in politics since the state since at least *Democracy in America* (De Tocqueville, 2000). More recently, Robert Putnam and his colleagues (1994) showed how variation in local governments contributed to different levels of political participation amongst the citizens. However, these findings were born in federal systems, which may limit their usefulness to all states. In a federal system, sub-national, regional or local governments play a larger role in the lives of citizens as compared to unitary states. As such, we should expect to see the increased impact of local governments in federal systems since these systems ensure local governments play a larger role in producing public policy and providing public goods compared to unitary states.

But what about unitary states, where local governments have typically taken a lesser role in the lives of citizens? This paper argues increasing local authority in non-federal systems decreases satisfaction with democracy within that locality but increases the likelihood those same citizens participate in the political process. The paper makes this argument by examining public opinion in three European countries, focusing on the difference between expressed support for both the national parliament and the political system as a whole amongst citizens of regions with increased local governmental authority and those in areas with less local authority. I begin by defining some key terms and discussing the literature, then developing and testing a theoretical framework using the European Values Study. (EVS, 2011)

For the purposes of this paper, I use the term "non-federal" to refer to any state where local governments have traditionally lacked formalized or fully-independent policy portfolios. I do not argue that local governments are completely absent in these states, but rather that local government only serves as a conduit for national policy with little ability to generate

policy of their own. In this study, I take a fairly limited view of participation. First, I use an individual's reported satisfaction with democracy as a measure of civic capital, which, while not directly a measure of participation will allow me to examine the differences between particular regions. Secondly I include two indicators of political participation: expressed willingness to vote and an index measuring participation in "non-traditional" political acts. I define region of special local authority as a region in the state that has special levels of local authority afforded to in the legal framework. For example, the Home Nations (other than England) in the UK have been the focus of the "devolution" scheme, increasing local government's authority in public policy arenas. Often, the regions discussed here 1 are considered "semi-autonomous" regions within their respective states

As discussed above, local and sub-federal governments in non-federal political systems play a reduced role in the lives of citizens, while also being plagued by the same issues (such as low participation) as their counterparts in federal systems. Additionally, given the nature of unitary systems, local governments in these circumstances will also produce little in the way of policy outcomes. Despite these concerns, two key arguments can be made in defense of the study of local governments in non-federal systems. Firstly, although these governments are not a major source of public policy, they are often charged with providing goods and services to local citizens. Secondly, given the increasing decentralization of many democracies leads to larger influence of local governments, the study of local governments in non-federal systems provides a useful baseline from which scholars can evaluate the impact of local governments in other systems.

¹see Table 2, Section 4.3

2 The State of the Debate

This paper speaks to three specific literatures discussing the factors that dictate political participation. One discusses how civic capital contributes to creating "better" citizens who participate more, the second discusses how institutional arrangements impact individual political participation, and finally a third discusses how the political culture in a state may determine the actions of the citizenry.

The first approach discusses individual civic capital as an outcome of particular elements of the society. Robert Putnam may represent the prime proponent of social capital. He argues that one of the major problems for democracies emerges when their citizens loose connections both to the state (Putnam et al., 1994) or to one another (Putnam, 2001), however he is not alone. Gary Marks and his colleagues (2008) argue that the allocation of of authority (ie an institution) gains or loses significance partially depending on the sense of community within the jurisdiction. They argue that a sense of local or ethnic community should enhance the likelihood of stronger local institutions, whereas a stronger sense of national identity enhances the probability a state takes a unitary form. Font and Galais (2011) find that civil society, and social capital more broadly, are the most important factors for the development of participation in local government. These findings have even encouraged policy makers to consider local government, as Wilson (1999) who discusses how the Blair government in Great Britain sought to enhance public participation through many tools, primary among them being enhancing the role of local government.²

Some may argue, however, that Putnam's conception of social capital, and its effects, does not adequately discuss the impact of particular institutions. (Lowndes and Wilson, 2001) Devas and Delay (2006) argue increased opportunities for political participation are a main cause behind the growth of local governments as opposed to civil society. Other

²It should be noted Wilson did not have an entirely positive view of this outcome

scholars point out the electoral system in a state (Jackman, 1987; Powell Jr, 1986) may increase or decrease the citizenry's levels of engagement, however exactly which institutional arrangement is most successful is a focus of debate. (Blais, 2006) Other institutional variables often discussed as prime components of participation include gender quotas (Gray and Caul, 2000), the number and relative strength of houses in the legislature, (Blais, 2006) and the rules regarding voter registration.(Jackman, 1987)

Yet another group of scholars argue that cultural or individual factors play the largest impact on participation. Verba, Schlozman and Brady (1995) argue mobilization (specifically resources and engagement) into politics plays a major role in determining individual participation, Booth and Seligson (2009) argue the individual's perception of regime legitimacy plays a major role, with both those most supportive of and most opposed to the current regime most likely to participate. Inglehart, (1990) argues that the change in culture between generations leads individuals to participate in different forms of political activity than in previous generations. Mobilization of citizens in particular has been shown to play a major role in political participation, and Krishna, (2002) demonstrates the impact of mobilizing factors to be multiplicative with levels of social capital.

3 My Approach

In this paper I focus on the second of these arguments: how institutional arrangements impact political participation. In particular, I seek to examine the impact of local government on political participation. I expect local government to increase individual levels of political participation, but not necessarily increase individual's efficacy for the political system as a whole. While some may argue increased power at the local level will encourage a sense of pride amongst the local populace, especially if the local government is effective, (Putnam et al., 1994) I argue individuals will not necessarily make the connection between their

satisfaction with individual components of the political system and the system as a whole (Booth and Seligson, 2009). However I argue local or regional government should increase political participation because of the greater avenues for participation in elections, and also the opportunity for local political entrepreneurs to mobilize voters for regional causes. ³ Given these factors are potentially endogenous to the political culture within each country, below I detail three hypotheses, before describing and analyzing data gathered from the European Values Study.

Firstly, I argue that citizens who reside in areas of special local authority are less likely to be satisfied with the political system's democratic performance as compared to individuals in regions where local authority has not been expanded. I find support for this hypothesis from Booth and Seligson (2009, p. 257) who argue citizens do not see a single monolithic political system, but rather can conceive of different parts of the system and evaluate those individual parts on their own merit. In this case, individuals may appreciate their local government more than the national institutional structure as a whole. This also seems likely given the aforementioned ability of politicians to use local concerns to mobilize voters. Additionally, Dalton and Shin (2011) show perception of democratic performance is not necessarily positively correlated with perception of individual aspects of the regime, lending support to the possibility that increases in the power of local government leads to a decrease in satisfaction levels of the residents of the region.

Hypothesis 1: Individuals in areas where local government has special authority will, on average, claim the political system as a whole is less democratic compared to citizens from areas where local government has no special authority.

As stated above, I expect increased local authority to increase the political participation of individuals for three reasons. Firstly, local level factors have been shown to influence

³Eg the Scottish National Party

the participation in various cases in previous work (Krishna, 2002; Putnam et al., 1994). Secondly, greater expansion of local political authority increases the likelihood that an individual is exposed to politics, as the local and regional governments will take an increased role in the daily lives of citizens. Finally, I expect increased local authority to increase the likelihood that local political elites are able to mobilize citizens into the political sphere. (Krishna, 2002)

Hypothesis 2: Individuals in areas where local governmental authority has been expanded will participate in politics at higher rates than in areas where local governmental has less authority.

I do not, however, expect these effects to be independent of influence of other factors, such as the history and culture of each country. Many scholars have acknowledged that political support for a regime is multi-dimensional, so it logically follows these dimensions can result in different outcomes in different nations. (Booth and Seligson, 2009; Dalton, 1999; Norris, 1999) I am also aware that the cultural and political history of the individual regions may play a major role in determining how the local citizens perceive the national government. I do not argue that cross-country comparisons are impossible and totally endogenous, however I do expect cultural and historical influences to produce different results across countries and regions. As such, I will also test for an interaction between regions of special local authority and country. In particular regards to my argument that increased powers of local government, I expect to observe the largest influence on satisfaction with democracy and political participation in Spain. Specifically, individuals in Catalonia, the Basque Country, and Gallica should be more likely to participate than their peers in France and the UK. I argue this is due to the Spanish regions having relatively more autonomy than their counterparts in France and the UK, and thus regional government should exert larger influence over its citizens.

Hypothesis 3: The heightened strength of regional governments in Spain will lead to individuals in those areas participating at higher rates than their counterparts in France or the UK

4 Research Design

To test these hypotheses, I employ the 2008-2010 wave of the European Values Survey, and limit the countries I study to France, Spain, and the United Kingdom. I have chosen these three countries for five reasons. Firstly, all three states are at least nominally unitary, although Spain takes on a more federal character of the three.⁴ Secondly, despite this history, all three states have recently expanded the powers of their local governments: for example Britain through the devolution scheme, and France by giving larger powers to the local executives (decentralisation). Thirdly, despite the growth in local governments, these countries have expanded local government in different ways. In Britain, devolution has led to increased legislative and council powers, whereas in France mayoral and other executive positions have been the major beneficiaries of increased powers. In Spain Catalonia is on the verge of a referendum on independence and has significant local and regional powers beyond the regions in France and the UK. (Wollmann, 2004, 2008)

Fourth, some regions in these two countries are culturally-distinct, and have been classified as distinct ethnic groups, an important indication that these regions may also host a strong sense of collective identity. (Gurr, 1993) This gives my study as an advantage as it will test the degree to whether this potential cleavage plays a role in how individual citizens respond to the central state, especially when institutional arrangements are altered to encourage additional mobilization of these groups. Finally, given all three of these states have

⁴I argue Spain is at least nominally unitary given Article II of the 1978 Constitution, that describes Spain as the indivisible homeland for all Spaniards, rather than referring to Spain as a federation of communities, however this point could be debated.

histories of effective democratic governance,⁵ the risk that local governments are ineffective due to insufficient experience in policy implementation is reduced. I do not claim local governments are automatically efficient or effective, but rather, given the history of democratic success in these nations, failures of policy implementation are less likely to result from a lack of a policy implementation experience among both local and national political elite. I am cognizant of the fact that these countries adopted policies of decentralization at different points, however this variance will be absorbed by control variables for each country, thus not biasing, but potentially influencing, my results.

4.1 Data

For this study, I utilize the 2008-2010 wave of the European Values Study in each of the three nations. All told, 4562 interviews were conducted with citizens across France, Spain, and the UK. My data include several socio-economic control factors described below, however first I turn to a discussion of my twin dependent variables and the method used to calculate the location of each individual variable.

4.2 Dependent Variables

My two hypotheses require separate dependent variables. First, I use the EVS question asking individuals to rate the political system as democratic, fairly democratic, not very democratic or not democratic. This question allows me to test my first hypothesis that individuals in regions with increased local authority will be less likely to view the political system as meeting certain democratic normative standards. Secondly, I must give a clear definition of political participation. Clearly, mere vote reporting is insufficient by itself as a measure of overall political behavior, (Verba et al., 1993) however voting itself is one of the most basic

 $^{^5{\}rm admittedly}$ this history is longer in Britain and France

forms of activity. As such, I include reported *intention* to vote in a hypothetical election held the next day (the EVS does not ask previous voting history questions). Additionally, I include as well as an index of five question of "non-traditional" voting behaviors. ⁶

The five "non-traditional" participations measured are: signing petitions, joining in boycotts, attending lawful demonstrations, joining unofficial strikes, and occupying buildings.⁷
For each, each question asks if the individual would never participate in the activity, if they
don't know if they would, or if they had participated. From these, I construct an index,
where an individual stating they would never participate in the activity receives a score of
-1, and an individual reporting they had participated in the activity receiving a score of 1.

I include "Don't Know", coded as 0, as a valid response here because it seems logical that,
given the other choices of answer for the question, individuals may respond "Don't Know"
to mean they either a) don't know if they had participated in the activity, or b) don't know
if they would participate. The second option here seems likely, as almost 20% of the sample
responded "don't know" to the question asking if they had ever occupied a building, which
one would believe would represent a memorable event in an individual's life. Table 1 below
shows the responses from the three country sample. Clearly, signing petitions and demonstrations are the most common political acts, with three quarters of the individuals surveyed
claiming they would never occupy a building.

⁶Especially given the hypothetical nature of vote intention, I may fall victim to potential over-reporting problems (Ansolabehere and Hersh, 2012), however no data is available to suggest a solution to this problem ⁷EVS Questions Q55A, B, C, D, and E respectively

Table 1: Participation in "Non-Traditional" Political Acts

	Sign Petition	Boycott	Demonstrate	Unofficial Strike	Occupy Building
	(3371)	(4309)	(4441)	(4341)	(4387)
Would Never	14.85	48.84	34.37	63.25	75.62
Don't Know	26.19	38.51	32.83	27.48	19.94
Have Done	58.96	12.65	32.81	9.27	4.44

Note: Figures represent weighted percent Note: Unweighted N in parentheses

4.3 Regions Defined

In the three countries in this study, I identify eight regions that have experienced increased local authority. Of these, I exclude two, Corsica in France and Northern Ireland in the UK, due to a lack of individual responses. Table 1 below shows the regions described, as well as the number of responses from each region in the data. I was able to identify the location for the interviews due to the inclusion of the Nomenclature for Territorial Units for Statistics (hereafter NUTS) in the European Values Study data. The NUTS system is a method of geo-coding locales in Europe for the purposes of collection of EU regional statistics, socioeconomic analysis of the regions, and the framing of EU regional policies. (Eurostat) In order to locate each interview, I use the second level of the NUTS system (NUTS-2) which reports the locations of larger regions within each country. Table 2 shows that, while relatively few observations were made in some regions, enough data exists to make tentative conclusions about the opinion of individuals in these regions.

⁸For example, the Länder in Germany

Table 2: Regions Classified as Special Local Regions

Country (N)	Region	Number of Interviews
France	Alsace	49
(1501)	Brittany	73
Cnain	Basque Country	70
Spain (1500)	Catalonia	235
(1500)	Galicia	94
UK	Scotland	92
(1561)	Wales	79

Note: Figures represent un-weighted number of interviewees

4.4 Description of Socio-Economic Variables

I also include several socio-economic and political measures in my data. Firstly, political importance is gathered from EVS's question asking respondents to describe their level of political interest. This variable has been collapsed into an indicator if the respondent indicated politics was important (somewhat or very important) or did not (little or no importance). Next I use the individual's placement on the Left-Right political scale to evaluate the individual's political preferences. Next, as a measure of religiosity, I use the respondent's reported church/religious attendance, with those who never or rarely attend classified as non-religious, and those who attend more than once per week as highly religious, with once-per-week attenders in between. Finally, I include controls for educational attainment, gender and income. 12

⁹EVS Question e021

¹⁰EVS Question e033

 $^{^{11}{}m EVS}$ Question f028

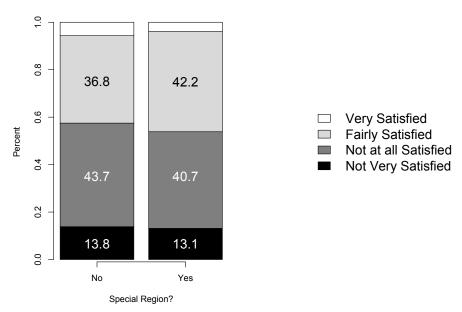
 $^{^{12}}$ Questions x001, x003, and x028 respectively. The income measure is monthly in purchasing power parity, so this variable is multiplied by 12 to represent yearly income and then standardized to ease possible convergence issues.

5 Analysis and Results

Bivariate Relationships

I now turn to some key bivariate relationships. First, Figure 1 shows that residing in a region of special local authority increases the likelihood that an individual believes the political system is democratic. Specifically, 46% of those residing in regions of special local authority report being either fairly or very satisfied with how democratic the political system in their country was, as opposed to 42% of those in other regions. I do not deny this difference is not enormous, however it is statistically significant ($\chi^2 = 8.58$, p = .04) and substantively important: for example, if this relationship holds for Scotland, these findings would indicate and additional 210,000 individuals are satisfied with democracy given the increase in local governmental powers. 14

Figure 1: Residence in Regions of Special Authority and Satisfaction with Democratic Qualities of Political System



¹³EVS Question Q66D

¹⁴That is, if the relationship holds over mutli-variable anlaysis, see below for details

Next, I examine if residence in a region of specially local authority has any impact on forms of political participation. Figure 2 below shows a bivariate comparison of vote intention and resident in a region of special local authority. it shows individuals who reside in special regions are slightly less likely to report willingness to vote, however this difference is not statistically significant ($\chi^2 = .69$, p = .40).

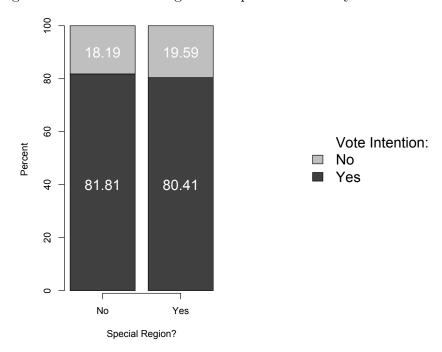


Figure 2: Residence in Regions of Special Authority and Vote Intention

Note: Percentages have been weighted

Figure 3 below shows the percentages difference for each activity between individuals from special regions and those from the rest of the nation. A positive value indicates a higher percentage of individuals from special regions gave the response, and negative numbers indicate a lower percentage of individuals from special regions gave the response. For example, the Figure shows individuals from special regions were 11% more likely to say they would never sign a petition, and were also 17% less likely to claim they had ever signed a petition. Substantively, the figure shows that residents of regions of special local authority were

more likely to report having participated in an activity in only two cases: demonstration and unofficial strike. Table 3 below shows χ^2 tests of the information in Figure 3, showing that individuals in special regions were only *significantly* more likely to have reported participating in unofficial strikes compared to their counterparts in the rest of the country.

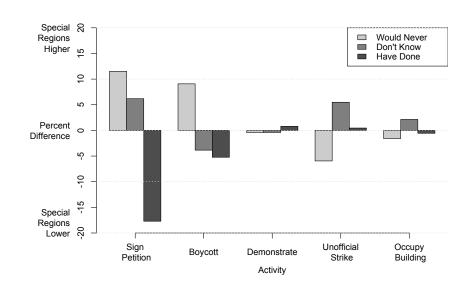


Figure 3: Residence in Regions of Special Authority and Non-Traditional Participation

Note: Percentages have been weighted Positive values indicate higher percentages of responses from special regions

Thus far the bivariate evidence suggests individuals living in these regions are more likely to believe the political system is democratic but are less likely to participate, providing support for Hypothesis 1 but no support for Hypotheses 2 and 3. Despite these findings being contrary to my hypotheses, I maintain these are potentially interesting insights into the behavior and attitudes of the citizens of the three countries studied. The tests in the tables and figures above, however, do little to account potentially confounding variables. To estimate if the relationships hold when controlling for other factors, Table 3 below shows generalized linear models of both hypotheses. ¹⁵. Columns 1 tests Hypothesis 1. The second column displays a test of Hypothesis 1 and 3, with the dummy variable for special region

¹⁵Additional controls not displayed are available in the appendix and discussed below

interacted by country. Columns 3, 4, 5, and 6 repeat these steps testing for Hypotheses 2 and 3.

The results show that, for the most part, residence in a regions with expanded local powers makes no consistent difference in the satisfaction individuals feel with democracy or their likelihood to participate in politics, contra to Hypothesis 1. Column 5 does show that individuals in these regions were in fact more likely to report being unwilling to participate in politics. However, this effect disappears when residence in special regions is interacted with each individual country (Column 6). This model shows that there is little difference in levels of political participation across the different types of regions in France and the UK, however in Spain there is a significant difference in terms of levels of non-traditional participation between residents of special regions and their counterparts in the rest of the country. Hypothesis 3 receives little support, and in fact in the model measuring non-traditional acts individuals in semi-autonomous regions of Spain were less likely to report participating.

Table 3: Weighted Generalized Linear Models

		sfaction	Vote		Non-Traditional	
	with Democracy		Intention		Acts	
	Fixed	Country	Fixed	Country	Fixed	Country
		Interaction		Interaction		Interaction
Intercept	2.58*	2.58*	-1.32^*	-1.30^*	-1.96*	-1.96*
	(0.12)	(0.12)	(0.56)	(0.56)	(0.34)	(0.34)
Special Region	-0.03	-0.10	-0.12	-0.38	-0.41^{*}	0.11
	(0.04)	(0.07)	(0.19)	(0.33)	(0.12)	(0.20)
Spain	0.26^{*}	0.26^{*}	0.13	0.08	-0.85^{*}	-0.67^{*}
	(0.03)	(0.04)	(0.18)	(0.19)	(0.10)	(0.11)
UK	-0.09^*	-0.11^*	-1.02*	-1.05^*	-1.21^*	-1.20^{*}
	(0.03)	(0.03)	(0.15)	(0.15)	(0.10)	(0.10)
Special Region*Spain		0.07		0.37		-1.03^*
		(0.08)		(0.44)		(0.26)
Special Region*UK		0.25		0.35		0.03
		(0.14)		(0.50)		(0.37)
N	2816	2816	2727	2727	2873	2873
Pseudo \mathbb{R}^2	.44	.44	.52	.52	.57	.57
$\log L$	1244.89	1242.87	1917.59	1916.80	12084.83	11991.84

Standard errors in parentheses,* indicates significance at p < 0.05

Baseline: Non-special authority region, left-leaning, low-education female in France

Controls also included in the model, but not displayed, see Appendix for details

However the index provided, which includes stated *unwillingness* to participate in some political actions may be inappropriate. As such, Table 5 presents models measuring *reported* participation in two activities: signing a petition and demonstrating. I have chosen these two variables to examine because they are the two most common forms of participation in the index. Secondly, there is evidence to suggest demonstrating (or protesting more broadly) is a unique form of political participation (Barnes and Kaase, 1979; Dalton et al., 2009).

Table 4 below shows the results of logistic regressions for these two types of political activity. Columns 1 and 3 test their respective model with only fixed effects, while Columns 2 and 4 test models with interactions between special regions and country, in order to test Hypothesis 3. The results show greater levels of support for the theoretical impact of living in regions of increased local autonomy, however the results are still mixed. Column 1 shows

individuals in these regions are *less* likely to sign a petition, contra to Hypothesis 2, however this effect disappears when we control for the interaction across countries and regions.

Column 3 shows no significant impact of residing in these regions on likelihood to demonstrate, however when the effect is interacted with each country, residing in a region with expanded local autonomy *increases* the likelihood that an individual reports having demonstrated. Once again, individuals in the special regions of Spain were *less* likely to have demonstrated than their counterparts in France, and are still statistically significantly different from their residents of Wales and Scotland. However it should be noted here that the Bayesian Information Criteria for the interaction models is higher than the BICs for the respective models only containing fixed effects indicating larger amounts of error in these models, which may influence the robustness of these findings.

Table 4: Weighted Logistic Regression for Specific Participation

	Sign Po	etition	Demonstrate		
	Fixed Effects	Interaction	Fixed Effects	Interaction	
Intercept	-1.83^*	-1.85^*	-1.84^*	-1.87^*	
	(0.39)	(0.39)	(0.39)	(0.40)	
Special Region	-0.66^*	-0.30	-0.20	0.60^{*}	
	(0.13)	(0.22)	(0.14)	(0.22)	
Spain	-0.81^*	-0.71^{*}	0.08	0.29^{*}	
	(0.11)	(0.12)	(0.11)	(0.12)	
UK	0.36^{*}	0.38^{*}	-1.68^*	-1.63^{*}	
	(0.12)	(0.12)	(0.12)	(0.13)	
Special Region*Spain		-0.63^{*}		-1.33^*	
		(0.30)		(0.29)	
Special Region*UK		-0.25		-0.65	
		(0.40)		(0.49)	
N	2813	2813	2850	2850	
AIC	3293.06	3292.76	3292.49	3274.16	
BIC	3697.12	3744.35	3697.44	3726.75	
$\log L$	-1578.53	-1570.38	-1578.25	-1561.08	

Standard errors in parentheses, * indicates significance at p < 0.05

Baseline: Non-special authority region, left-leaning low-education female in France

Socio-economic and political controls also included in the model, but not displayed.

See Table A2 (Appendix) and above for a discussion of these variables

The differences between models including region of residence are significantly different from a model where region of residence is not included (Working 2LL = 19.66, p < .000) however substantively speaking the difference in the models is by no means drastic. Including special regions in the model results in only a 1% improvement in correct classification of cases, and while I argue this effect is still important, we must take into account the fact that demographic variables only used as controls here play a far greater role in predicting the likelihood that an individual participates politically.

Figure 4 below shows the change in pattern between the likelihood of demonstration. The figure illustrates that for Britain, there is no great difference in likelihood of demonstrating between individuals in different types of regions; the likelihood (and the shaded 95% confidence intervals) between the gouts are relatively similar. In Spain, individuals in special

regions were significantly less likely to report having demonstrated, shown by the significant interaction term in Table 4 above and contra to Hypothesis 3. Individuals in France who resided in special regions were *more* likely to demonstrate, as indicated by the significant main effect for special regions in Table 4.¹⁶ This effect, then, indicates the possibility that cultural factors unique to each nation play a role in determining if the difference between residents of different regions in terms of political behavior. However they should be interpreted with some caution, as demonstrations are fairly common in Catalonia, in direct contrast to the data which shows individuals outside of special regions as more likely to participate.

France Spain Predicted Probability Predicted Probability 9.0 9.0 0.4 0.4 0.2 0.2 0.0 0.0 More More Importance of Politics Importance of Politics UK Legend Special Local Authority Normal Local Authority Predicted Probability 0.4 0.2 0.0 Importance of Politics

Figure 4: Predicted Probabilities of Demonstrations

 $^{^{16}}$ Because France is the baseline country, the interaction effect is 0

6 Conclusion

This paper has argued local government has the ability to influence how citizens view and participate in the political system. Although some hypothesized relationships are not supported by the data, the results presented allow for some tentative conclusions. Firstly, There appears to be little consistent difference between the residents of regions of expanded local autonomy and the rest of the countries. Although some may claim this finding damages the arguments for increased federalism, I argue this is not the case. On a normative level, we should be encouraged that citizens of these regions, who are often thought of as disaffected, are by no means vastly different from the rest of the citizens of these democracies. Further research should investigate if this result leads to a flattening-out in levels of participation between citizens with varying levels of political interest, especially given the changing orientations of citizens to democracy (Welzel and Dalton, 2013).

Secondly, given the consistent significance of the interaction between special regions and country, we must conclude that culture matters, both within each state but also when comparing across states; in some cases, residents in special regions were more likely (France), less likely (Spain) or just as likely (UK) to participate politically compared to residents of other areas of the country. Thirdly, the residents of these special regions have a curious pattern of political participation: for some activities, they were more likely to have participated, however, in other forms, they were more likely to express unwillingness to participate. The unwillingness to participate should be investigated further, as it may indicate either a contradiction to the evidence that individuals in these special regions are in fact less likely to participate. Such a finding would be especially interesting if the individuals in these regions are not participating politically out of protest towards the central political system.

The results presented here, however, must be interpreted with some caution for five reasons. Firstly, due to lack of availability of NUTS data from previous waves of the EVS, the

findings say nothing about the relationship between increased local authority and political participation across time. Second, on a related note, given this study does not include panel data, the potential endogeneity of opinion on national government and the political system as a whole remains largely unexplored. Third, although proxied by political interest ¹⁷ the findings say little about how levels of political knowledge influences public opinion on national institutions or the political system as a whole. Fourth, the questions used in the survey instrument only ask if the individual has ever participated politically, and as such does not capture if the participation in question occurred before or after the expansion of local governmental power, nor does it account for how often an individual participates in these acts.

Finally, although the study does compare across cases, further investigation must shed light on if the patterns described here are true of all non-federal, or indeed all federal and non-federal, systems before any conclusions about the impact of local government on the civic capital of citizens can have much weight. Despite these issues, there is enough evidence to suggest here that increase local powers in governments can encourage political participation in some cases, a normative benefit in a period where both politicians and academics lament the low levels of interest and participation the public demonstrates towards politics.

¹⁷and possibly by education, at least to some degree

References

- (2011). EVS (2011): European Values Study 2008: Integrated Dataset (EVS 2008). GESIS Data Archive, 3.0.0 edition.
- Ansolabehere, S. and Hersh, E. (2012). Validation: What big data reveal about survey misreporting and the real electorate. *Political Analysis*.
- Barnes, S. H. and Kaase, M. (1979). Political action: mass participation in five Western democracies. Sage Publications.
- Blais, A. (2006). What affects voter turnout? Annu. Rev. Polit. Sci., 9:111–125.
- Booth, J. A. and Seligson, M. A. (2009). The Legitimacy Puzzle in Latin America: Political Support and Democracy in Eight Nations. Cambridge University Press, New York.
- Dalton, R. (1999). Critical Citizens: Global Support for Democratic Government, chapter Political Support in Advanced Industrial Democracies. Oxford University Press.
- Dalton, R. and Shin, D. (2011). Reassessing the civic culture model. In *Mapping and Tracking Global Value Changes*, University of California Irvine. Center for the Study of Democracy.
- Dalton, R., van Sickle, A., and Weldon, S. (2009). The individual-institutional nexus of protest behavior. *British Journal of Political Science*, 40(1):51–73.
- De Tocqueville, A. (2000). Democracy in America. University of Chicago Press, Chicago.
- Devas, N. and Delay, S. (2006). Local democracy and the challenges of decentralising the state: An international perspective. *Local Government Studies*, 32(5):677–695.
- Eurostat, E. C. Nomenclature of territorial units for statistics. Online.
- FONT, J. and GALAIS, C. (2011). The qualities of local participation: The explanatory role of ideology, external support and civil society as organizer. *International Journal of Urban and Regional Research*, 35(5):932–948.
- Gray, M. and Caul, M. (2000). Declining voter turnout in advanced industrial democracies, 1950 to 1997 the effects of declining group mobilization. *Comparative political studies*, 33(9):1091–1122.
- Gurr, T. R. (1993). Minorities at risk: a global view of ethnopolitical conflicts. United States Institute of Peace Press, Washington, D.C.
- Inglehart, R. (1990). Culture Shift in Advanced Industrial Society. Princeton University Press.

- Jackman, R. W. (1987). Political institutions and voter turnout in the industrial democracies. The American Political Science Review, pages 405–423.
- Krishna, A. (2002). Enhancing political participation in democracies what is the role of social capital? *Comparative Political Studies*, 35(4):437–460.
- Lowndes, V. and Wilson, D. (2001). Social capital and local governance: Exploring the institutional design variable. *Political Studies*, 49(4):629–647.
- Marks, G., Hooghe, L., and Schakel, A. H. (2008). Patterns of regional authority. *Regional and Federal Studies*, 18(2):167–181.
- Norris, P. (1999). Critical Citizens: Global Support for Democratic Government, chapter Institutional Explanations for Political Support. Oxford University Press., New York.
- Powell Jr, G. B. (1986). American voter turnout in comparative perspective. *The American Political Science Review*, pages 17–43.
- Putnam, R., Leonardi, R., and Nanetti, R. (1994). *Making Democracy Work: Civic Traditions in Modern Italy*. Princeton Paperbacks. Princeton University Press.
- Putnam, R. D. (2001). Bowling Alone. Simon & Schuster.
- Verba, S., Schlozman, K. L., Brady, H., and Nie, N. H. (1993). Citizen activity: Who participates? what do they say? *The American Political Science Review*, 87(2):303–318.
- Verba, S., Schlozman, K. L., and Brady, H. E. (1995). Voice and equality: Civic voluntarism in American politics. Harvard University Press, Cambridge, MA.
- Welzel, C. and Dalton, R. (2013). Democratic Citizenship and Democratic Governance.
- Wilson, D. (1999). Exploring the limits of public participation in local government. *Parliamentary Affairs*, 52(2):246–259.
- Wollmann, H. (2004). Local government reforms in great britain, sweden, germany and france: Between multi-function and single-purpose organisations. *Local Government Studies*, 30(4):639–665.
- Wollmann, H. (2008). Reforming local leadership and local democracy: The cases of england, sweden, germany and france in comparative perspective. *Local Government Studies*, 34(2):279–298.

Appendix

Table A1: Weighted Generalized Linear Models: Full Table

	Satisfaction			Vote		Non-Traditional	
		emocracy		Intention		cts	
	Fixed	Country	Fixed	Country	Fixed	Country	
		Interaction		Interaction		Interactio	
Intercept	2.58*	2.58*	-1.32*	-1.30*	-1.96*	-1.96*	
1	(0.12)	(0.12)	(0.56)	(0.56)	(0.34)	(0.34)	
Special Region	$-0.03^{'}$	$-0.10^{'}$	$-0.12^{'}$	$-0.38^{'}$	-0.41*	0.11	
	(0.04)	(0.07)	(0.19)	(0.33)	(0.12)	(0.20)	
Political Importance	0.13*	0.13*	0.78*	0.78*	0.54*	0.54*	
•	(0.02)	(0.02)	(0.08)	(0.08)	(0.05)	(0.05)	
Religious Importance	$-0.02^{'}$	$-0.02^{'}$	0.09	0.09	-0.21*	-0.21*	
	(0.01)	(0.01)	(0.07)	(0.07)	(0.04)	(0.04)	
Left-Right	$-0.01^{'}$	$-0.01^{'}$	$0.02^{'}$	0.02	-0.22*	-0.22*	
9	(0.01)	(0.01)	(0.03)	(0.03)	(0.02)	(0.02)	
PM Mixed	0.09*	0.09*	$-0.17^{'}$	-0.17	0.51*	0.50*	
	(0.03)	(0.03)	(0.15)	(0.15)	(0.10)	(0.10)	
Post-matrerialist	0.14*	0.14*	$-0.21^{'}$	-0.21	1.01*	1.02*	
	(0.04)	(0.04)	(0.22)	(0.22)	(0.13)	(0.13)	
Male	0.04	0.04	-0.01	$-0.02^{'}$	0.27*	0.28*	
	(0.03)	(0.03)	(0.12)	(0.12)	(0.08)	(0.08)	
Age	0.01*	0.01*	0.03	0.03	0.07*	0.07*	
	(0.00)	(0.00)	(0.02)	(0.02)	(0.01)	(0.01)	
Age Squared	-0.00	-0.00	-0.00	-0.00	-0.00*	-0.00*	
01	(0.00)	(0.00)	(0.00)	(0.00)	(0.00)	(0.00)	
Income (log)	0.07*	0.07*	0.27*	0.27*	0.19*	0.19*	
(8)	(0.02)	(0.02)	(0.08)	(0.08)	(0.05)	(0.05)	
Education Less Than Secondary	0.18*	0.18*	0.23	0.23	0.61*	0.63*	
Education Loss Than Secondary	(0.04)	(0.04)	(0.16)	(0.16)	(0.11)	(0.11)	
Education Some University	0.27*	0.27*	0.85*	0.85*	1.00*	1.01*	
Education bome om torbity	(0.04)	(0.04)	(0.21)	(0.21)	(0.11)	(0.11)	
Education University	0.30*	0.30*	1.19*	1.20*	0.79*	0.80*	
Education Chiversity	(0.04)	(0.04)	(0.29)	(0.29)	(0.13)	(0.13)	
Have Kids	-0.04	-0.04	-0.10	-0.10	-0.37^*	-0.36*	
ilavo ilias	(0.03)	(0.03)	(0.15)	(0.15)	(0.10)	(0.10)	
Spain	0.26*	0.26*	0.13	0.08	-0.85*	-0.67*	
o parii	(0.03)	(0.04)	(0.18)	(0.19)	(0.10)	(0.11)	
UK	-0.09*	-0.11*	-1.02^*	-1.05*	-1.21*	-1.20*	
~	(0.03)	(0.03)	(0.15)	(0.15)	(0.10)	(0.10)	
Special Region * Spain	(0.00)	0.07	(0.10)	0.37	(0.10)	-1.03*	
opecial region opain		(0.08)		(0.44)		(0.26)	
Special Region * UK		0.25		0.35		0.03	
Special Region OR		(0.14)		(0.50)		(0.37)	
N	2816	2816	2727	2727	2873	2873	
McFadden's Pseudo R^2			.52				
	.44 1244.89	.44 1242.87	.52 1917.59	.52 1916.80	.57 12084.83	.57 11991.84	
$\log L$ Standard errors in parentheses	1244.09	1242.01	1917.09	1910.00	12004.00	11991.84	

Standard errors in parentheses * indicates significance at p < 0.05

Table A2: Weighted Logistic Regression for Specific Participation: Full Table

	Sign Petition		Demonstrate		
	Fixed Effects	Interaction	Fixed Effects	Interaction	
Intercept	-1.83*	-1.85*	-1.84*	-1.87^*	
	(0.39)	(0.39)	(0.39)	(0.40)	
Special Region	-0.66*	-0.30	-0.20	0.60*	
	(0.13)	(0.22)	(0.14)	(0.22)	
Political Importance	0.27^*	0.28^*	0.46^{*}	0.47^{*}	
	(0.05)	(0.05)	(0.05)	(0.05)	
Religious Importance	-0.05	-0.05	-0.12*	-0.13*	
	(0.05)	(0.05)	(0.05)	(0.05)	
Left-Right	-0.07*	-0.07^*	-0.15*	-0.15*	
	(0.02)	(0.02)	(0.02)	(0.02)	
PM Mixed	0.30*	0.29*	0.31*	0.30*	
	(0.10)	(0.11)	(0.11)	(0.11)	
Post-materialist	0.65*	0.65^{*}	0.64*	0.65*	
	(0.16)	(0.16)	(0.15)	(0.15)	
Male	-0.25*	-0.24*	0.09	0.12	
	(0.09)	(0.09)	(0.09)	(0.09)	
Age	0.09*	0.09*	0.04*	0.04*	
	(0.01)	(0.01)	(0.01)	(0.02)	
Age Sq	-0.00*	-0.00*	-0.00*	-0.00*	
	(0.00)	(0.00)	(0.00)	(0.00)	
Income (log)	0.27^*	0.27^*	0.16*	0.15*	
	(0.06)	(0.06)	(0.06)	(0.06)	
Education Less Than Secondary	0.64*	0.66^{*}	0.58*	0.61*	
	(0.13)	(0.13)	(0.12)	(0.12)	
Education Some University	1.05*	1.06*	1.32*	1.34*	
	(0.15)	(0.15)	(0.14)	(0.14)	
Education University	0.79*	0.79*	1.04*	1.06*	
	(0.16)	(0.16)	(0.14)	(0.14)	
Have Kids	-0.12	-0.11	-0.42*	-0.40*	
	(0.12)	(0.12)	(0.11)	(0.11)	
Spain	-0.81*	-0.71*	0.08	0.29*	
	(0.11)	(0.12)	(0.11)	(0.12)	
UK	0.36*	0.38*	-1.68*	-1.63^*	
	(0.12)	(0.12)	(0.12)	(0.13)	
Special Region * Spain		-0.63^*		-1.33*	
		(0.30)		(0.29)	
Special Region * UK		-0.25		-0.65	
		(0.40)		(0.49)	
N	2813	2813	2850	2850	
AIC	3293.06	3292.76	3292.49	3274.16	
BIC	3697.12	3744.35	3697.44	3726.75	
$\log L$	-1578.53	-1570.38	-1578.25	-1561.08	

 $\log L$ — 16 Standard errors in parentheses * indicates significance at p < 0.05Baseline: Non-special authority region, leftist, low-education female in France